

# Investment Insights | Invesco Global Liquidity

# Global Liquidity Snapshot

An at-a-glance look at what's happening in short-term liquidity markets around the world

#### IN THIS ISSUE:

- 1 1Q highlights Page 01
- 2 Key areas to watch Page 02
- 3 Investment implications Pages 02-03
- 4 Outlook Pages 03
- 5 Data spotlight Pages 04

# 1Q highlights

#### US

The Federal Open Market Committee (FOMC) kept short-term interest rates unchanged in March at 5.25%-5.50%, indicating that progress on inflation implies no further rate hikes for 2024. The FOMC median "dot", or policy rate forecast, was revised to reflect a 75-basis point easing of interest rates in 2024. The Federal Reserve (Fed) has remained data-dependent and has provided conditional guidance that rates will remain higher for longer, advising that monetary policy is in restrictive territory and that it remains committed to bringing inflation down to its 2% target. The US labor market has moderated but remains resilient. Inflation has been on a slow downward trajectory but remains above the FOMC's comfort level. During the quarter, money market fund industry assets hit a record high of \$6.108 trillion. Short-term interest rates remain near the highest they have been in nearly 20 years, and money market funds continue to be a leading cash management investment vehicle for investors. (1)

#### UK

The Bank of England (BoE) left its official bank rate unchanged on the 20th March 2024, as expected. The Monetary Policy Committee (MPC) voted by a majority of 8–1 to maintain the Bank Rate at 5.25%, a 16-year high. Two of the most hawkish members, Mann and Haskel, dropped their dissents favoring a hike. The main policy language was unchanged, with the minutes reiterating that the Committee will "keep under review for how long the Bank Rate should be maintained at its current level". The MPC members who voted for a hold noted that further evidence would be required before changing the monetary policy stance. Wage growth in the United Kingdom (UK) slowed from record highs, with average earnings, excluding bonuses, 3.5% higher in the three months to January than in the previous quarter. Headline CPI for February came in lower than expected at 3.4%. Core Inflation slowed to 4.5% in February from 5.1% in January, slightly below both market and BoE forecasts. (2)

## Europe

One- to three-year corporate credit spreads had a strong quarter in Q1, falling from 116 basis points to 90 basis points, bringing them to their tightest level since Q1 2022. Several factors have driven this narrowing, including strong inflows into credit funds, new issuance which was easily absorbed, falling inflation and expectations that the European Central Bank (ECB) could start cutting interest rates by June.

Recent eurozone economic data have also been encouraging. Forward-looking composite PMI's rose to 49.9 from 49.2, though while still in contractionary territory (i.e below 50), they were off their lows and on an upward trajectory. Labour market data have remained robust, with job openings elevated. Nevertheless, wages are coming off their highs, though not in a straight line. Sentiment indicators, such as industrial confidence, also appear to be improving. The exception is Germany, which continues to underperform. But even there, the business climate has improved, though the index remains well below its long-term average. (3)

- 2. Source: Bloomberg LP, Bank of England as of 3/21/24, UK Office for National Statistics as of 3/12/24, 3/20/24
- 3. Source: Bloomberg LP, ICE Bond Indices as of 3/31/24, S&P Global as of 3/21/24.

This document is for Professional Clients only in Switzerland, Dubai, Continental Europe (as defined in the important information) and the UK; for Institutional Investors only in the United States; for Sophisticated or Professional Investors in Australia; for wholesale investors (as defined in the Financial Markets Conduct Act) in New Zealand; for Professional Investors in Hong Kong; for Qualified Institutional Investors in Japan; for Qualified Institutions/Sophisticated Investors in Taiwan; for Institutional Investors in Singapore; for Qualified Institutional Investors and/or certain specific institutional investors in Thailand; and in Canada this document is for use by investors who are (i) Accredited Investors, and (ii) Permitted Clients, as defined under National Instrument 45-106 and National Instrument 31-103, respectively. It is not intended for and should not be distributed to, or relied upon by, the public or retail investors. Please do not redistribute this document.

Sources: Bloomberg LP, Federal Reserve as of 3/20/24; Investment Company Institute (ICI) as of 3/27/24



We are monitoring US economic data for any weakness or strength that could push the FOMC to deviate from current market expectations for policy rates.

# Key areas to watch

#### US

- We are closely monitoring US economic data releases, examining them for any
  weakness or strength that could push the FOMC to deviate from the market's current
  pricing of short-term interest rates.
- Additionally, we are watching for any tightening of credit conditions, given reduced bank lending and the challenges facing the commercial real estate market.

#### UK

- Inflation: Inflation remains above the BoE's target with core services slightly stronger
  than expected. The strength might be partly due to a new methodology employed by the
  Office for National Statistics. The MPC has maintained that the stickiness of services
  inflation is a major concern.
- Labour: The labour market puzzle is getting a little clearer now that we have more
  confidence in the new measures initiated following a temporary model used for a few
  months. Unemployment is still very low, but from an overall growth perspective, many
  workers are still not looking for jobs, which could impact prospects.
- MPC member comments: BoE commentary has leaned slightly dovish, with the
  Committee stating that the labour market continued to loosen despite recently
  released Labour Force Survey data showing the unemployment rate declining through
  the second half of last year and arguing that policy could remain restrictive even after
  a cut.

#### **Europe**

- Labour markets: The labour market is strong and the unemployment rate remains
  close to historic lows, so we are watching wage growth carefully. However, total hours
  worked has remained subdued and are still below pre-pandemic levels.
- Inflation: Headline inflation has continued to decline and stood at 2.6% year-over-year
  as of February. But recent core inflation data have surprised to the upside. Seasonal
  factors in March and April tend to generate short-term volatility, so we will be focused on
  the longer-term average to avoid misleading signals. (4)
- Manufacturing data: The composite eurozone PMI excluding France and Germany rose to 53.6 from 52.5 compared to 47.9 for the eurozone overall. Improvements in Germany and France could brighten the picture for the eurozone. (5)

# Investment implications

# US

- We are closely monitoring flows within the money market fund industry in conjunction with potential changes in the Fed's forward guidance.
- Inflation should continue to moderate in 2024, although it will likely remain higher than the Fed's target.
- We expect continued interest rate volatility as the market prices a terminal federal funds rate amid resilience in the US economy.

## UK

- Cuts to begin: Recent data have increased the probability that the BoE will start cutting
  rates this summer, potentially as soon as the June meeting. The markets currently expect
  three quarter-point reductions between May and December, taking rates from 5.25% to
  4.50%. The markets imply a ~70% chance of a 25-basis point June rate cut. (6)
- Continuing to extend: Sterling money market weighted average maturities have been
  extended over the last few months. We expect this trend to continue, as we believe
  rates have peaked.

<sup>4.</sup> Sources: Bloomberg LP, Eurostat as of 3/18/24

<sup>5.</sup> Sources: Bloomberg LP, S&P Global, as of 3/21/24

<sup>6.</sup> Sources: Bloomberg LP, as of 3/29/24



The market has priced in the likelihood of a cut in the federal funds rate in 2Q but stronger data may cause the market and Fed to reassess the potential rate paths.

# Investment implications

## **Europe**

- ECB rate cuts: Although headline inflation is close to the ECB's target, we think the
  risks going forward are symmetric, with negative surprises as likely as inflation
  stickiness. But we still believe the ECB will cut rates in Q2.
- Inverted curve: Due to expectations of ECB rate cuts in Q2, the yield curve is now inverted from six to twelve months. Yields on A-1+ fixed rate paper, currently around 3.75% to 3.50%, are considerably lower than overnight deposit yields of closer to 3.90%.

# Outlook

# US

#### Base case

 We believe the end of the rate hiking cycle does not mean that the easing cycle will begin immediately. The Fed will likely remain on hold to ensure that the data are consistently moving toward its inflation target. Money market funds will likely benefit from this higher-for-longer short-term interest rate scenario.

#### Risks:

- The market has priced in the likelihood of a decline in the federal funds rate beginning in 2Q but stronger data may cause the market to reassess the Fed's potential rate path.
- Duration extension may impact flows at the front-end of the US yield curve.

#### UK

#### Base case

- Policy has peaked: The recent moderation in UK inflation and wage data has driven a
  compression of interest rate differentials versus both the US and eurozone, potentially
  raising a headwind for future GBP appreciation. However, for the time being, buoyant
  global risk appetite, better sentiment toward the UK and European growth outlooks and
  some signs of equity-related inflows might provide the GBP with some support.
- Inflation progress: We expect further progress towards the BOE's inflation target, with
  a potential sharp fall in energy prices likely to push headline inflation close to target by
  the middle of the year. Short-term momentum also points to a likely decline in core
  inflation on a year-over-year basis. The start of the BoE cutting cycle should eventually
  provide downside pressure to front-end yields.

#### Risks

- Wage growth: The UK minimum wage will likely keep the BoE on high alert for signs
  that pay growth is feeding inflation, even as broader price pressures in the economy
  start to ebb.
- Deficit: Valuations on a nominal and real trade-weighted basis are relatively rich and fundamentally the UK remains a current account deficit economy with slow growth, a vulnerability to global shocks and questionable fiscal and monetary credibility.
- The MPC committee remains divided: The minutes made a point of highlighting this
  division. Hawkish member of the committee might not be ready to vote for cuts in June.

## Europe

#### Base case

 Improvement: We believe the eurozone will avoid a recession, as global PMI's have been improving. This should help export markets, and sentiment is improving in Germany, the current laggard within Europe. The latest IFO German Manufacturing Business Expectations survey showed sharp improvement.

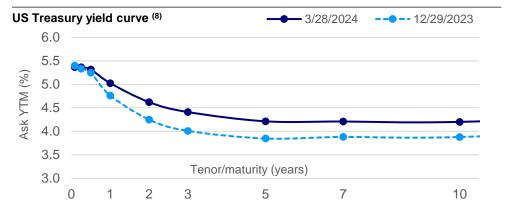
#### **Risks**

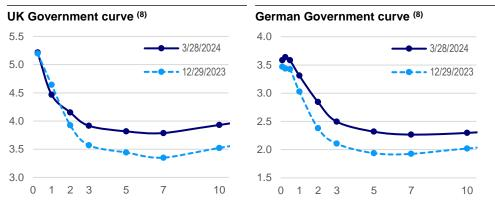
• **Sticky inflation:** Driven by a strong labour market, wages could remain too high or productivity may not improve sufficiently to be consistent with the ECB's inflation target, preventing it from cutting rates in Q2, or further forestalling potential rate cuts.

# Data spotlight

# Curve inversion nearing two years

Going on 21 months, curve inversions among longest in history. Debate is which end gives in first. Do short rates eventually rally on central bank accommodation or do long rates continue upward trek on strength and high for longer narrative?



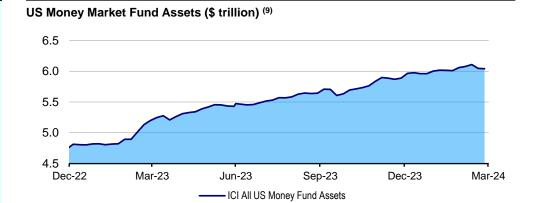


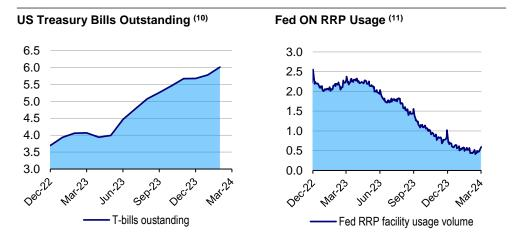
# **Evolving US money market landscape**

US money funds continued to hit record highs in 1Q.

US Treasury Bill supply higher while reliance on Fed's Overnight Reverse Repurchase Program has declined.

We are watching the Fed's QT and potential changes their Policy Normalization framework to keep banking reserves at sufficient levels.





<sup>8.</sup> Sources: Bloomberg LP as of 3/28/24

<sup>9.</sup> Sources: Bloomberg LP, Investment Company Institute (ICI) as of 3/27/24

<sup>10.</sup> Sources: Bloomberg LP, US Treasury as of 2/29/24

<sup>11.</sup> Sources: Bloomberg LP, Federal Reserve as of 3/31/24

#### Learn more

For additional liquidity insights or to learn more about Invesco Global Liquidity solutions, please call (800) 659-1005 or visit invesco.com/cash.

# Invesco Global Liquidity

# A history of managing global liquidity assets

The Invesco Global Liquidity Team manages liquidity assets across the money market and low-duration risk spectrum. For more than 40 years, Invesco Global Liquidity has been a core business for Invesco, providing extensive insights and experience that span multiple decades, business cycles and credit events. Today, we offer a wide range of high-quality money market, ultra-short, short-term and customized liquidity solutions to help meet the specific needs of cash management investors, through a proven, research-driven investment approach and deep commitment to delivering industry-leading client service.

# Invesco Global Liquidity Team

**Robert Corner** 

Senior Client Portfolio Manager Atlanta, GA

**Joshua Fry** Product Manager Atlanta, GA **Natalie Cross** 

Senior Client Portfolio Manager London, England

Kush Sondhi

Client Portfolio Manager London, England

# **Contributors**

**Ann Ginsburg** 

Head of Thought Leadership Fixed Income Atlanta, GA

**Paul Mueller** 

Head of Global Liquidity EMEA London, England

Michelle Randall

Senior Portfolio Manager London, England **Marques Mercier** 

Head of Government Portfolio Management Atlanta, GA

Joseph Madrid

Head of US Credit Portfolio Management Atlanta, GA

**Warren Clayton-Howe** 

Portfolio Manager London, England

#### About risk

The value of investments and any income will fluctuate (this may partly be the result of exchange rate fluctuations), and investors may not get back the full amount invested

#### Important information

This document is for Professional Clients only in Dubai, Continental Europe (as defined in the important information below) and the UK, and professional clients only in Switzerland; for Institutional Investors only in the United States, for Sophisticated or Professional Investors in Australia; in New Zealand for wholesale investors (as defined in the Financial Markets Conduct Act); for Professional Investors in Hong Kong; for Qualified Institutional Investors in Japan; in Taiwan for Qualified Institutions/Sophisticated Investors; in Singapore for Institutional/Accredited Investors; for Qualified Institutional Investors and/or certain specific institutional investors in Thailand; and in Canada this document is for use by investors who are (i) Accredited Investors, and (ii) Permitted Clients, as defined under National Instrument 45-106 and National Instrument 31-103, respectively. It is not intended for and should not be distributed to or relied upon by the public or retail investors. Please do not redistribute this document. By accepting this document, you consent to communicate with us in English, unless you inform us otherwise.

For the distribution of this document, Continental Europe is defined as Austria, Belgium, Denmark, Finland, France, Germany, Greece, Italy, Luxembourg, Netherlands, Norway, Switzerland and Spain.

This overview contains general information only and does not take into account individual objectives, taxation position or financial needs. Nor does this constitute a recommendation of the suitability of any investment strategy for a particular investor. Investors should consult a financial professional before making any investment decisions if they are uncertain whether an investment is suitable for them. It is not an offer to buy or sell or a solicitation of an offer to buy or sell any security or instrument or to participate in any trading strategy to any person in any jurisdiction in which such an offer or solicitation is not authorised or to any person to whom it would be unlawful to market such an offer or solicitation. It does not form part of any prospectus.

The opinions expressed are that of Invesco Fixed Income and may differ from the opinions of other investment professionals. Opinions are based upon current market conditions, and are subject to change without notice. Past performance is no guarantee of future results.

This material may contain statements that are not purely historical in nature but are "forward-looking statements." These include, among other things, projections, forecasts, estimates of income, yield or return or future performance targets. These forward-looking statements are based upon certain assumptions, some of which are described herein. Actual events are difficult to predict and may substantially differ from those assumed. All forward-looking statements included herein are based on information available on the date hereof and Invesco assumes no duty to update any forward-looking statement. Accordingly, there can be no assurance that estimated returns or projections can be realised, that forward-looking statements will materialise or that actual returns or results will not be materially lower than those presented.

All information is sourced from Invesco, unless otherwise stated. All data as of December 31, 2023, unless otherwise stated. All data is USD, unless otherwise stated

## Restrictions on distribution

## Australia

This document has been prepared only for those persons to whom Invesco has provided it. It should not be relied upon by anyone else. Information contained in this document may not have been prepared or tailored for an Australian audience and does not constitute an offer of a financial product in Australia. You may only reproduce, circulate and use this document (or any part of it) with the consent of Invesco.

The information in this document has been prepared without taking into account any investor's investment objectives, financial situation or particular needs. Before acting on the information the investor should consider its appropriateness having regard to their investment objectives, financial situation and needs.

You should note that this information:

- may contain references to dollar amounts which are not Australian dollars;
- · may contain financial information which is not prepared in accordance with Australian law or practices;
- may not address risks associated with investment in foreign currency denominated investments; and does not address Australian tax issues.
- Issued in Australia by Invesco Australia Limited (ABN 48 001 693 232), Level 26, 333 Collins Street,
   Melbourne, Victoria, 3000, Australia which holds an Australian Financial Services Licence number 239916.

#### Canada

In Canada this document is for use by investors who are (i) Accredited Investors, and (ii) Permitted Clients, as defined under National Instrument 45-106 and National Instrument 31-103, respectively is for educational purposes only, does not constitute investment, tax or legal advice and should not be relied on as such. This is not to be construed as an offer to buy or sell any financial instruments and should not be relied upon as the sole factor in an investment making decision. As with all investments there are associated inherent risks. Please obtain and review all financial material carefully before investing. All material presented is compiled from sources believed to be reliable and current, but accuracy cannot be guaranteed.

Issued in Canada by Invesco Canada Ltd., 120 Bloor Street East, Suite 700, Toronto, Ontario, M4W 1B7.

#### Continental Europe, Dubai, Switzerland and the UK

The document is intended only for Professional Clients in Continental Europe, Dubai and the UK and is not for consumer use. Marketing materials may only be distributed without public solicitation and in compliance with any private placement rules or equivalent set forth in the laws, rules and regulations of the jurisdiction concerned. This document is not intended to provide specific investment advice including, without limitation, investment, financial, legal, accounting or tax advice, or to make any recommendations about the suitability of any product for the circumstances of any particular investor.

Further information is available using the contact details shown:

Issued in Austria, Belgium, Denmark, Finland, France, Germany, Greece, Luxembourg, Norway, Italy, Netherlands, Spain, Switzerland and the UK by Invesco Management S.A., President Building, 37A Avenue JF Kennedy, L-1855 Luxembourg, regulated by the Commission de Surveillance du Secteur Financier, Luxembourg; Invesco Asset Management Deutschland GmbH, An der Welle 5, 60322 Frankfurt am Main, Germany; Invesco Asset Management Limited, Perpetual Park, Perpetual Park Drive, Henley-on-Thames, Oxfordshire RG9 1HH, UK. Authorised and regulated by the Financial Conduct Authority. Invesco Asset Management (Schweiz) AG, Talacker 34, 8001 Zurich, Switzerland.

#### Dubai

 Issued in Dubai by Invesco Asset Management Limited, Index Tower Level 6 - Unit 616, P.O. Box 506599, Al Mustaqbal Street, DIFC, Dubai, United Arab Emirates. Regulated by the Dubai Financial Services Authority.

#### Hong Kong

This document is provided to professional investors (as defined in the Securities and Futures Ordinance and the Securities and Futures (Professional Investor) Rules) only in Hong Kong. It is not intended for and should not be distributed to, or relied upon, by the members of public or the retail investors.

 Issued in Hong Kong by Invesco Hong Kong Limited 景順投資管理有限公司, 45/F, Jardine House, 1 Connaught Place, Central, Hong Kong.

#### Japan

This document is only intended for use with Qualified Institutional Investors in Japan. It is not intended for and should not be distributed to, or relied upon, by members of the public or retail investors.

Issued in Japan by Invesco Asset Management (Japan) Limited, Roppongi Hills Mori Tower 14F, 6-10-1
Roppongi, Minato-ku, Tokyo 106-6114; Registration Number: The Director-General of Kanto Local Finance
Bureau ("Kin-sho") 306; Member of the Investment Trusts Association, Japan and the Japan Investment
Advisers Association, and/or 2) Invesco Global Real Estate Asia Pacific, Inc., Roppongi Hills Mori Tower 14F,
6-10-1 Roppongi, Minato-ku, Tokyo 106-6114; Registration Number: The Director-General of Kanto Local
Finance Bureau ("Kin-sho") 583; Member of the Investment Trusts Association, Japan and Type II Financial
Instruments Firms Association.

#### **New Zealand**

This document is issued in New Zealand only to wholesale investors (as defined in the Financial Markets Conduct Act). This document has been prepared only for those persons to whom it has been provided by Invesco. Information contained in this document may not have been prepared or tailored for a New Zealand audience.

This document does not constitute and should not be construed as an offer of, invitation or proposal to make an offer for, recommendation to apply for, an opinion or guidance on Interests to members of the public in New Zealand. Any requests for information from persons who are members of the public in New Zealand will not be accepted.

Issued in New Zealand by Invesco Australia Limited (ABN 48 001 693 232), Level 26, 333 Collins Street,
 Melbourne, Victoria, 3000, Australia, which holds an Australian Financial Services Licence number 239916.

# Singapore

This document may not be circulated or distributed, whether directly or indirectly, to persons in Singapore other than (i) to an institutional investor under Section 304 of the Securities and Futures Act (the "SFA"), (ii) to a relevant person pursuant to Section 305(1), or any person pursuant to Section 305(2), and in accordance with the conditions specified in Section 305 of the SFA, or (iii) otherwise pursuant to, and in accordance with the conditions of, any other applicable provision of the SFA. This document is for the sole use of the recipient on an institutional offer basis and/ or accredited investors and cannot be distributed within Singapore by way of a public offer, public advertisement or in any other means of public marketing.

Issued in Singapore by Invesco Asset Management Singapore Ltd, 9 Raffles Place, #18-01 Republic Plaza, Singapore 048619.

#### Taiwan

This material is distributed to you in your capacity as Qualified Institutions/Sophisticated Investors. It is not intended for and should not be distributed to, or relied upon, by members of the public or retail investors.

Issued in Taiwan by Invesco Taiwan Limited, 22F, No.1, Songzhi Road, Taipei 11047, Taiwan (0800-045-066). Invesco Taiwan Limited is operated and managed independently.

## **United States**

Issued in the US by Invesco Advisers, Inc., 1331 Spring St NW, Suite 2500, Atlanta, GA 30309

Invesco.com II-CMMU-NLR-08-E 04/24 GL3488856